

# 北京亿利泰达科技有限公司

Beijing Eletechnic Ltd.

## Φ37-20211-12 Brushless DC Motor Product Datasheet

## Ф37-20211-12 BLDC Overview

- Three Phase, Six Step, Full Wave, Y-Circuit
- Sintered Nd-Fe-B Permanent Magnet Rotor
- Hall Sensor / Sensorless
- Step (Cogging)
- Slot

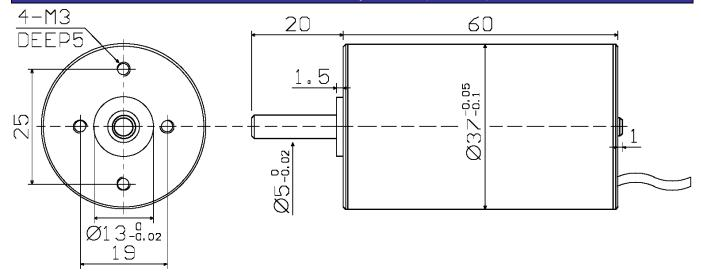


Parameters	Φ37-20211-12 BLDC Absolute Maximum Ratings	
Rotor/Bearing Broken Speed	10000	rpm
Winding and Rotor Temperature	-20 to +130	$^{\circ}$ C
Ambient Temperature	-20 to +85	$^{\circ}$

Notice: The Absolute Maximum Ratings are those values beyond which the safety of the device cannot be guaranteed

Parameters	Ф37-20211-12 ВL	Unit	
Resistance (Including 0.5m Line)		Ohm	
Speed-Torque Gradient		rpm/Nm	
Torque Constant		Nm/A	
Speed Constant		rpm/V	
Back-EMF Constant		mV/rpm	
Rotor Magnetic Poles		4	Poles
Ball Bearing No Load Continuous Life	30000	(Please order if have special	Hours
(At Nominal Voltage)	30000	requirement)	nouis
Weight (Including 0.5m Line)	Approximate	250	g

### Φ37-20211-12 BLDC Physical Size (Unit: mm)

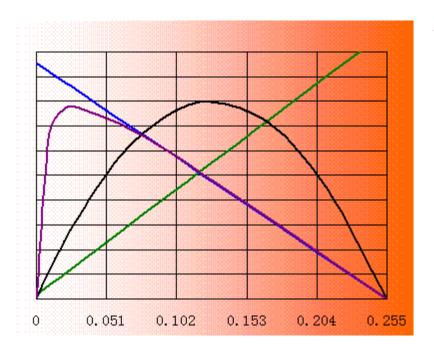




## 北京亿利泰达科技有限公司

## Beijing Eletechnic Ltd.

Parameters	Ф37-20211-12	Φ37-20211-12 BLDC Performance Characteristics (20℃)					
Nominal Voltage		12					
Maximum Output Power		32					
(See Curves Below)	No Load Point	No Load Point Some Loaded Points Performance					
Output Torque	0	0.03	0.04	0.05	0.06	Nm	
Output Speed	4770	4210	4020	3840	3650	rpm	
Input Current	0.17	1.42	1.84	2.26	2.68	A	
Output Power	0	13	17	20	23	W	
Efficiency	0	78	76	74	71	%	
Free-convection Cooling	If the shell temperature of the motor is higher than 85°C, fan or other cooling equipments must be installed. Otherwise the motor may be damaged by hotness						





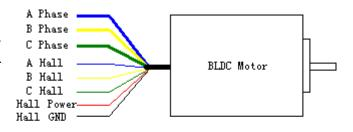


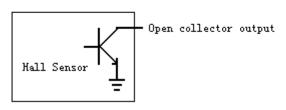


Torque(Nm)

### Ф37-20211-12 BLDC Connection Diagram and Hall Output Waveforms

- Connection: Blue thick--A phase, Yellow thick--B phase, Green thick--C phase, Blue thin--A hall, Yellow thin--B hall, Green thin--C hall, Red thin--Hall power supply, Black thin--Hall GND
- Hall Supply Voltage: 4.5 to 16VDC Regulated Supply
- Hall Power Supply Current: Less than 30mA
- Hall Output: Open collector. Require external pull-up resistors for proper logical operation. Maximum output voltage is 16V
- Electrical Hall Sensor Phasing: 120°
- Line Length: 0.5m, (Please order if have special requirement)

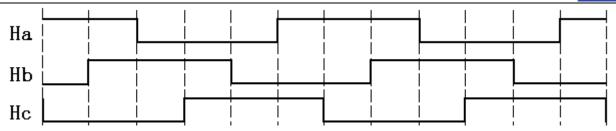






## 北京亿利泰达科技有限公司

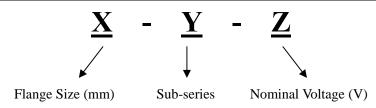
Beijing Eletechnic Ltd.



Hall Sensor Output Commutation Waveforms

Notice: The A, B, C three windings and Ha, Hb, Hc three hall sensors must be connected correctly, otherwise the controller and motor may be damaged.

### **Eletechnic BLDC Motor Product Code Regulation**



is registered trademark of Beijing Eletechnic Ltd. Eletechnic reserves the right to make changes without further notice to any products herein. Eletechnic makes no warranty, representation or guarantee regarding the suitability of its products for any particular purpose, nor does Eletechnic assume any liability arising out of the application or use of any product or circuit, and specifically disclaims any and all liability, including without limitation consequential or incidental damages. All parameters which may be provided in Eletechnic data sheets and/or specifications can and do vary in different applications and actual performance may vary over time. All operating parameters must be validated for each customer application by customer's technical experts. Eletechnic does not convey any license under its patent rights nor the rights of others. Eletechnic products are not designed, intended, or authorized for use as components in systems intended for surgical implant into the body, or other applications intended to support or sustain life, or for any other application in which the failure of the Eletechnic product could create a situation where personal injury or death may occur. Should Buyer purchase or use Eletechnic products for any such unintended or unauthorized application, Buyer shall indemnify and hold Eletechnic and its officers, employees, subsidiaries, affiliates, and distributors harmless against all claims, costs, damages, and expenses, and reasonable attorney fees arising out of, directly or indirectly, any claim of personal injury or death associated with such unintended or unauthorized use, even if such claim alleges that Eletechnic was negligent regarding the design or manufacture of the part.

#### How to reach us:

Address:

Chang Ping Qu, Er Bo Zi Gong Ye Yuan, Bei Qu Zhong Lu No.7

Beijing, 102208

P. R. China

Tel: 0086-10-68422061 Fax: 0086-10-68422061

EMAIL: <u>SALES@ELETECHNIC.COM</u>
<a href="https://www.eletechnic.com">HTTP://www.eletechnic.com</a>
Beijing Eletechnic Ltd. Product Datasheet

